



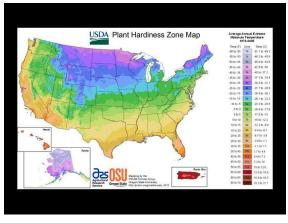


18

#### **Key Points**

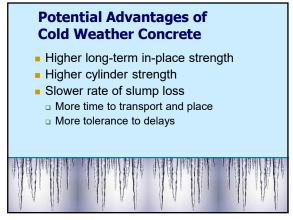
- Hydration rate cut in half when concrete temperature drops by 20 degrees F
- Concrete is at risk at a temperature 20° F warmer than freezing
- Cool weather can be more dangerous than cold weather
- Evaporation can be more severe in cold weather
- If you need Chapstick, so does the concrete!

19

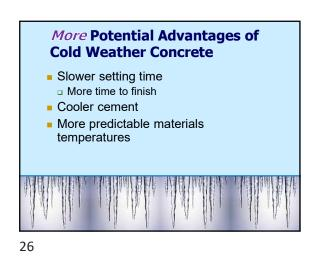


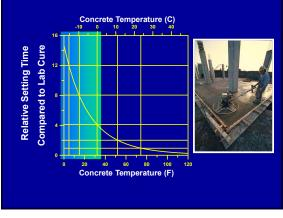






25







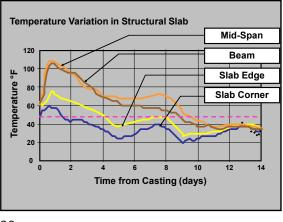
27



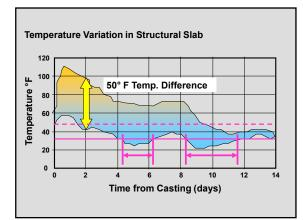
28



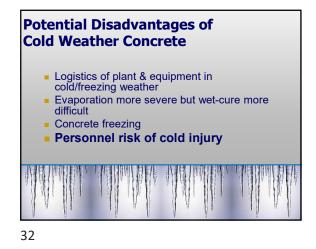






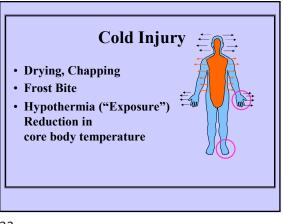


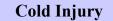












- Drying, Cracking
- Delayed setting
- Delayed strength-gain
  Fatal mismatch between lab and field



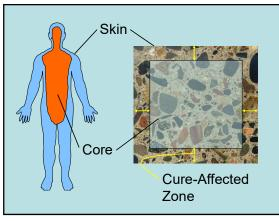
• Localized early freezing

34

Basis for Comparison	
People	Concrete
Metabolism	Hydration
Temp. controlled	Temp. controlled
Water-based	Water-based
Drying	Drying
Freezing	Freezing
Wide range of	Wide range of
exposure conditions	exposure conditions
Narrow range of	Narrow range of
optimum conditions	optimum conditions









36

How do humans define Cold Weather? *How "Cold" is "Cold?"* 

But the real issue is:

Will the weather conditions impair the comfort, health, or safety of the person?







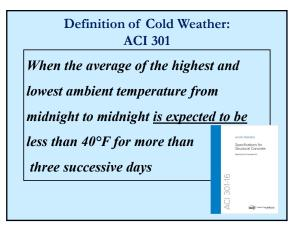


#### Definition of Cold Weather: ACI 306

The conditions of cold weather concreting exist when the air temperature has fallen to, <u>or is</u> <u>expected to</u> fall below, 40 °F (4 °C) during the protection period.

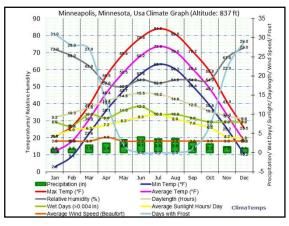
The protection period is defined as the amount of time recommended to prevent concrete from being adversely affected by exposure to cold weather during construction.









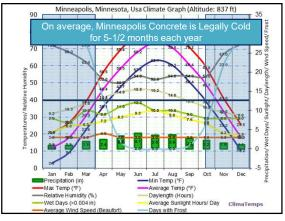
47



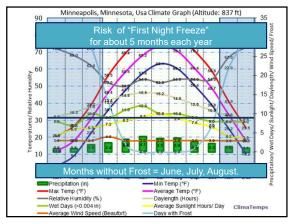









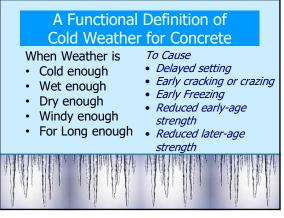










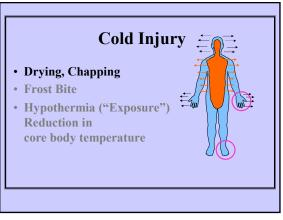


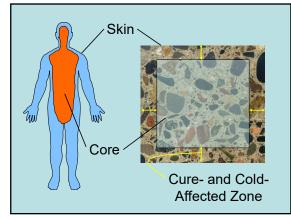




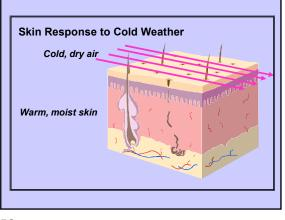
54



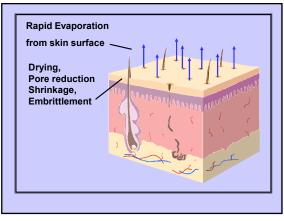




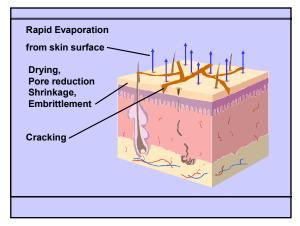
57



58







60









62









Ken Hover, P.E., Ph.D. Cornell University

# \_\_\_\_\_








66



67



68



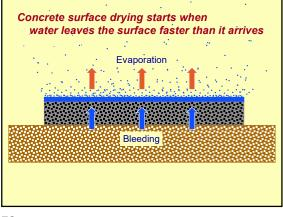




70

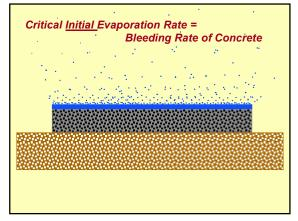


71

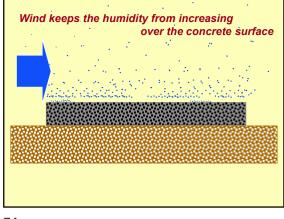








73



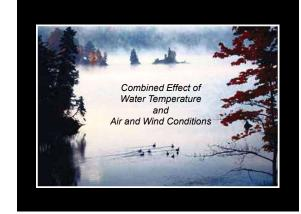


74

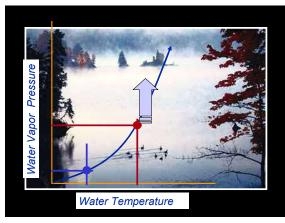




75












78



79

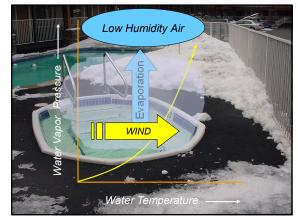


80



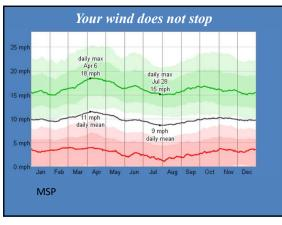


81






82



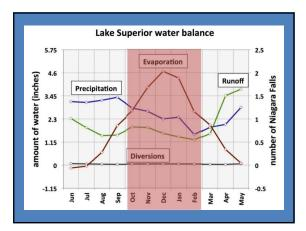


84






85






90



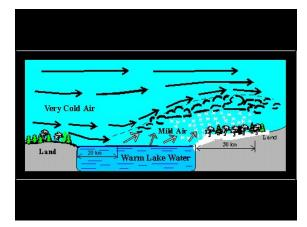


Ken Hover, P.E., Ph.D. Cornell University





92



93



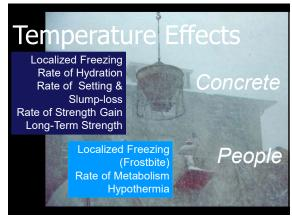





95



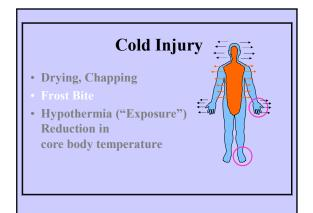
96



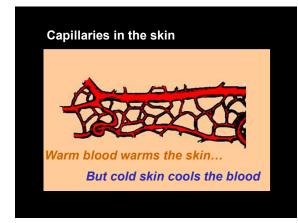


97

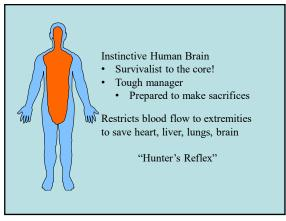


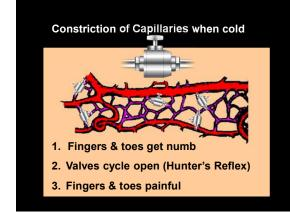


99

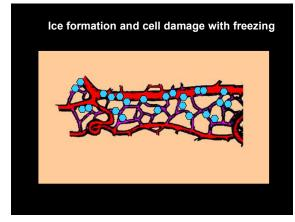




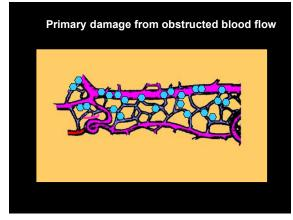




102







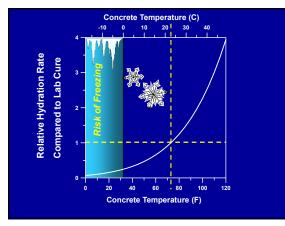
104



105



106






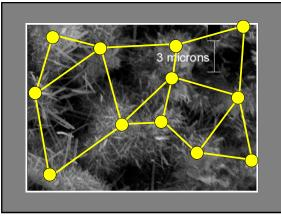
107




108



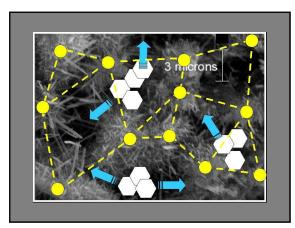




110

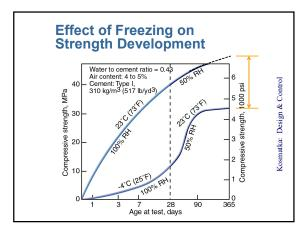


111



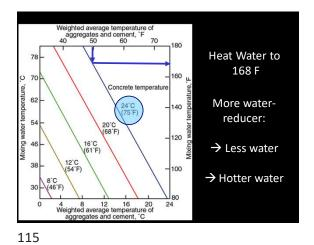




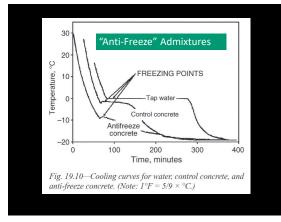




114







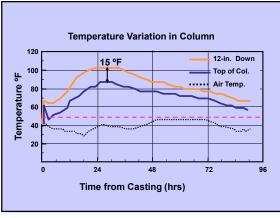




117










119



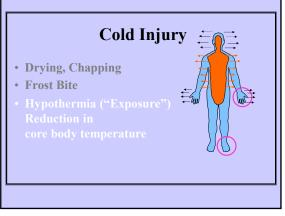
120






Ken Hover, P.E., Ph.D. Cornell University

## September 1, 2021





# Hypothermia Number One

Killer of Outdoor Recreationalists "Exposure"

124


## Hypothermia

Lowered "Core" Temperature

<u>Chronic</u> – core temp drops below 95F, over 6 hours + Acute -- drops in less than

2 hours <u>Profound</u> -- Core temp drops





125



126



127



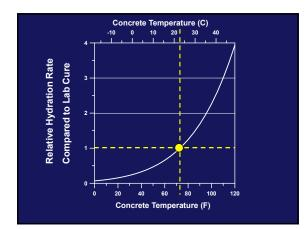
#### Concrete Hypothermia

Drop in concrete temperature that impairs concrete performance

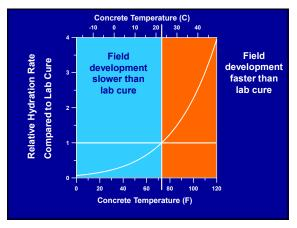
128

Concrete Temperature and Rate of Cement Hydration

129



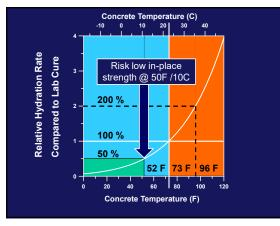
130



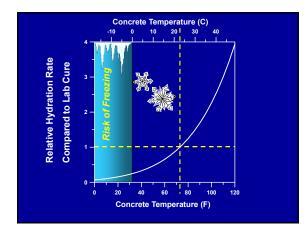




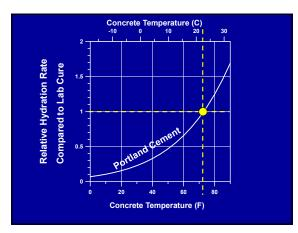








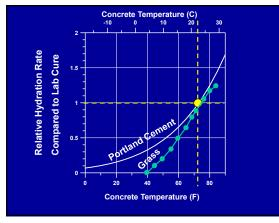
133





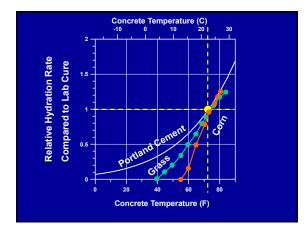








135



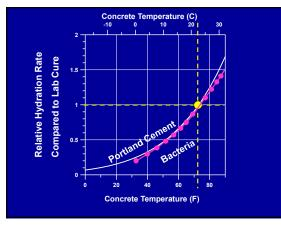






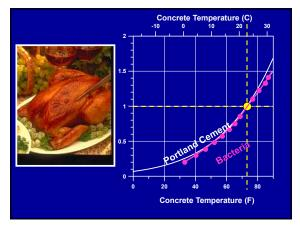








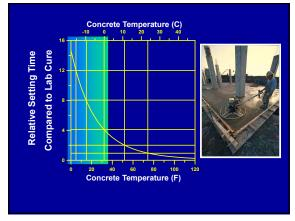
138









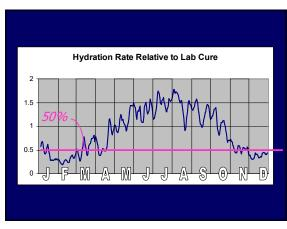





141

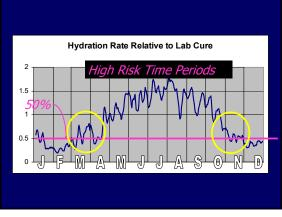






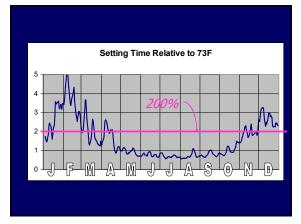



145



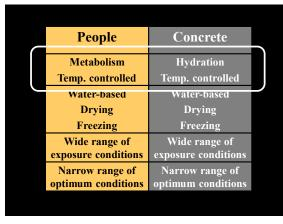
\_\_\_\_\_


146






147






159






161

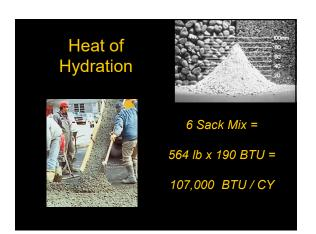


162












167




168

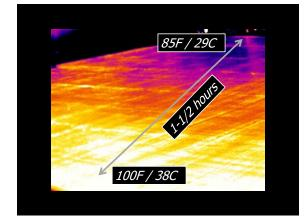


169

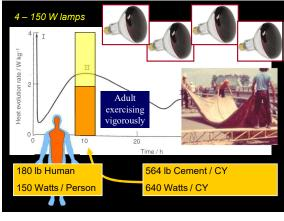




170







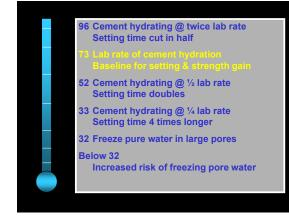
172

### September 1, 2021

#### Minnesota Concrete Council Cold Weather Concreting



173



174

Influence of Concrete Temperature

on

Compressive Strength



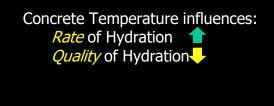
178

Even more complicated Temperature Effects.....

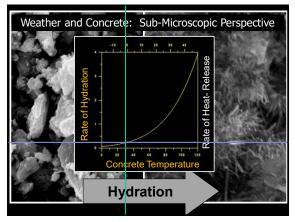




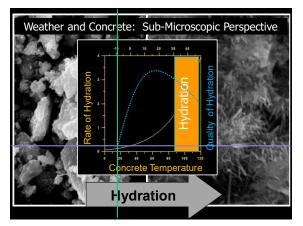
179



180

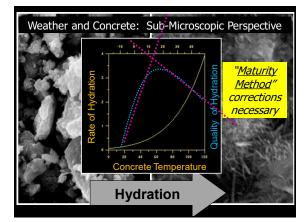









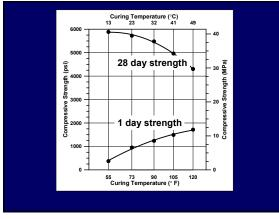
182



183

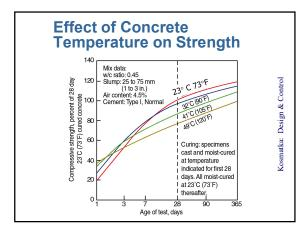


187

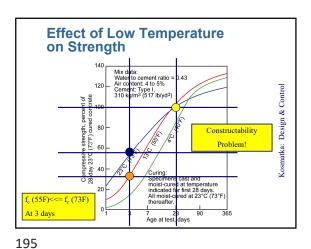




188



190





Protecting your Test Specimens

198



200






#### **ASTM C31-Making Cylinders**

10.1.2 Initial Curing— Immediately after molding and finishing, the specimens shall be stored for a period up to 48 h in a temperature range from 60 and 80 °F [16 and 27 °C] and in an environment preventing moisture loss from the specimens. For concrete mixtures with a specified strength of 6000 psi [40 MPa] or greater, the initial curing temperature shall be between 68 and 78 °F [20 and 26 °C].

202



203



205





206



207



209



210




215



216

Lab-cured test specimens evaluate quality of concrete <u>as delivered</u>,

Lab Specimens may not represent concrete strength in-place



217



But Field-Cured specimens represent neither the concrete as delivered nor the concrete inplace

Especially in cold weather!

220

#### **Recommended Practice**

- Plan so as to avoid adverse exposure
- Pre-placement conference
- Modify the Micro-climate
- Monitor on site conditions
- Instrumentation
- Watch the bleed water
- Watch the people
- Be prepared for changes in the weather



<b>A</b> (1)		
Action	People	Concrete
Start Warm!	Hot Soup	Hot Water
		Warm Aggs
Avoid Drying	Chapstick,	Curing
	Handcream	Windbreaks
Minimize Heat	Dress in	Insulation
Loss	layers	
Watch	Gloves,	Edges,
Extremities	scarves,	corners,
	boots	surface
Stay Alert	Watch	Measure
	yourself &	Temp. &
	friends	in-place
		strength



229



231

"Avoiding Injury in Cold Weather: for Humans and for Recently Cast Concrete," by Ken Hover <u>Concrete International</u>, Vol. 24, No. 11, November, 2002, pp. 49-54.

